

ECONOMIC PROFILES FOR SWINDON, WILTSHIRE AND GLOUCESTERSHIRE

SWINDON AND WILTSHIRE CAREERS HUB CONFERENCE

15 JUNE 2023



Contents

1. Economic Overview

2. Jobs and Skills Demand



Economic Overview



226,911

Population (2021)

Population grew by 8,331 over the last 5 years and is projected to grow by 6,377 over the next 5 years.

113,130

Total Regional Employment

Jobs decreased by 3,010 over the last 5 years but are projected to grow by 1,138 over the next 5 years.

£28.5k

Avg. Wages Per Job (2021)

Regional average wages per job are £1.9k below the national average wages of £30.4k per job.

Swindon

Wiltshire

512,729

Population (2021)

Population grew by 20,489 over the last 5 years and is projected to grow by 11,720 over the next 5 years.

205,342

Total Regional Employment

Jobs decreased by 2,551 over the last 5 years but are projected to grow by 3,185 over the next 5 years.

£25.8k

Avg. Wages Per Job (2021)

Regional average wages per job are £4.6k below the national average wages of £30.4k per job.

650,194

Population (2021)

Population grew by 27,100 over the last 5 years and is projected to grow by 24,720 over the next 5 years.

294,169

Total Regional Employment

Jobs grew by 12,287 over the last 5 years and are projected to grow by 9,236 over the next 5 years.

£26.3k

Avg. Wages Per Job (2021)

Regional average wages per job are **£4.0k below** the national average wages of £30.4k per job.

Gloucestershire

2021 Labour Force Breakdown





Wiltshire

2021 Labour Force Breakdown

Total Working Age Population (16-64) 303,904 Not in Labour Force (16+) 59,116 Labour Force 244,788 512,729 Employed 237,066 Population (2021) Unemployed 7,723 Under 16 96,641 Over 64 112,184

Population



Gloucestershire

2021 Labour Force Breakdown

650,194 Population (2021)

	Population
Total Working Age Population (16-64)	389,799
Not in Labour Force (16+)	81,103
Labour Force	308,696
Employed	297,362
Unemployed	11,334
Under 16	117,191
Over 64	143,204



Educational Attainment

Concerning educational attainment, 24.9% of Swindon residents possess a Degree or Equivalent and Above - SCQF L9 (8.7% below the national average), and 7.9% hold a Higher Education Below Degree Level - SCQF L7-8 (0.1% below the national average).

Swindon

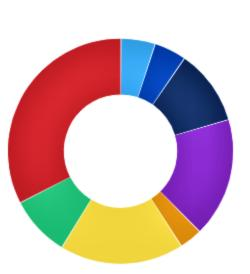
	% of Population	Population
 No Qualifications (NVQ) 	6.2%	8,937
• Other Qualifications (NVQ)	8.1%	11,567
NVQ 1 - SCQF L4	12.8%	18,319
NVQ 2 - SCQF L5	18.5%	26,483
 Trade Apprenticeships 	3.9%	5,581
NVQ 3 - SCQF L6	17.6%	25,250
 Higher Education Below Degree Level - SCQF L7-8 	7.9%	11,253
Degree or Equivalent and Above - SCQF L9	24.9%	35,700



Educational Attainment

Concerning educational attainment, 32.6% of Wiltshire residents possess a Degree or Equivalent and Above - SCQF L9 (1.0% below the national average), and 8.7% hold a Higher Education Below Degree Level - SCQF L7-8 (0.7% above the national average).

Wiltshire



	% of Population	Population
 No Qualifications (NVQ) 	4.9%	14,933
 Other Qualifications (NVQ) 	4.6%	14,026
NVQ 1 - SCQF L4	10.9%	33,052
NVQ 2 - SCQF L5	17.1%	52,102
 Trade Apprenticeships 	3.3%	10,065
NVQ 3 - SCQF L6	17.8%	54,045
 Higher Education Below Degree Level - SCQF L7-8 	8.7%	26,522
Degree or Equivalent and Above - SCQF L9	32.6%	99,159



Educational Attainment

Concerning educational attainment, 34.1% of Gloucestershire residents possess a Degree or Equivalent and Above - SCQF L9 (0.5% above the national average), and 8.8% hold a Higher Education Below Degree Level - SCQF L7-8 (0.8% above the national average).

Gloucestershire

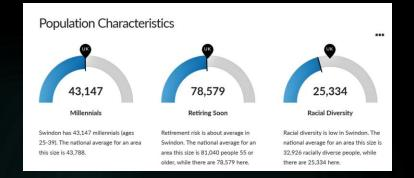
	% of Population	Population
 No Qualifications (NVQ) 	5.2%	20,231
 Other Qualifications (NVQ) 	4.7%	18,364
NVQ 1 - SCQF L4	10.6%	41,301
NVQ 2 - SCQF L5	15.6%	60,737
 Trade Apprenticeships 	2.7%	10,717
NVQ 3 - SCQF L6	18.3%	71,169
 Higher Education Below Degree Level - SCQF L7-8 	8.8%	34,225
Degree or Equivalent and Above - SCQF L9	34.1%	133,055



1 . .

Gloucestershire

Wiltshire





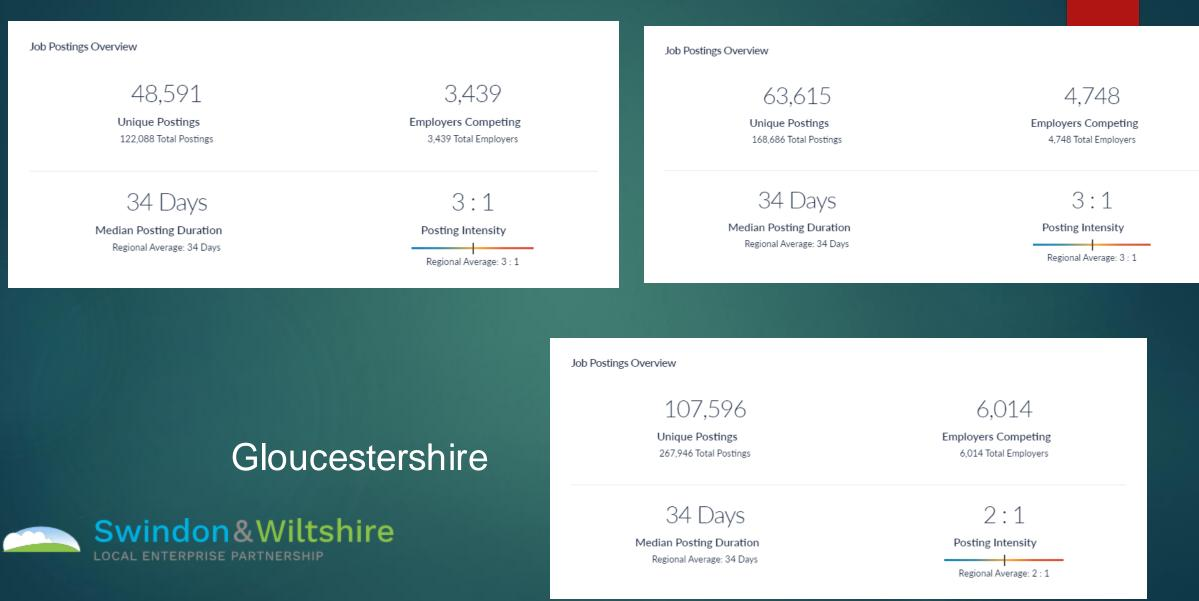




Jobs and Skills Demand



Wiltshire

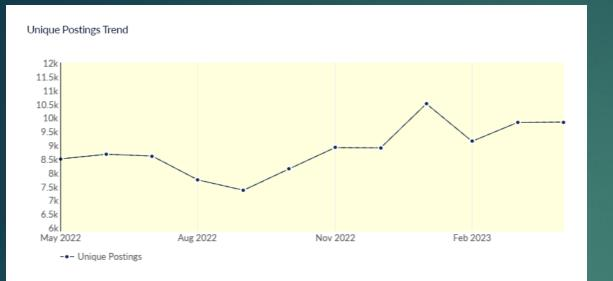


Salary



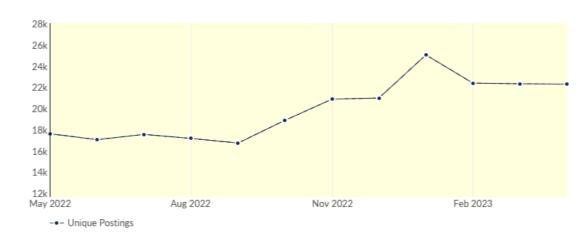
Area	Median Salary taken from Job Postings	Change April 2022 to April 2023
Swindon	£31,900	4.5%
Wiltshire	£28,200	9.3%
Gloucestershire	£28,200	8.8%

Wiltshire



Unique Postings Trend 17k 16k 15k 14k 13k 12k 11k 10k 9k 8k Feb 2023 May 2022 Aug 2022 Nov 2022 --- Unique Postings

Unique Postings Trend



Gloucestershire



Top Companies Posting

Company	Total/Unique (Apr 2022 - Apr 2023)	Posting Intensity	Median Postin Duratio
NHS	19,588 / 2,681	7:1	36 day
Hays	2,278 / 1,027	2:1	36 day
National Trust	2,213 / 631	4:1	25 day
Swindon Borough Council	966 / 558	2:1	33 day
Dyson	740 / 427	2:1	49 day
Reed	815 / 426	2:1	35 day
Thermo Fisher Scientific	1,037 / 418	2:1	26 day
Rise Technical Recruitment Ltd	972 / 358	3:1	37 day
Michael Page	569 / 332	2:1	30 day
Academics	1,083 / 320	3:1	39 day



Wiltshire

Top C	ompanies	Posting
-------	----------	---------

Company	Total/Unique (Apr 2022 - Apr 2023)	Posting Intensity	Median Postin Duratio
NHS	21,155 / 3,538	6:1	34 day
Wiltshire Council	3,904 / 1,723	2:1	32 day
Hays	1,841 / 963	2:1	33 day
The Orders Of St John Care Trust	1,965 / 640	3:1	35 day
Wiltshire Health And Care	1,339 / 547	2:1	37 day
Rise Technical Recruitment Ltd	1,598 / 536	3:1	37 day
Dyson	1,189 / 531	2:1	30 day
Newcross Healthcare Solutions	777 / 404	2:1	34 day
Maid2Clean	701 / 391	2:1	21 day
Barchester Plc	5,229 / 355	15:1	32 day



Gloucestershire

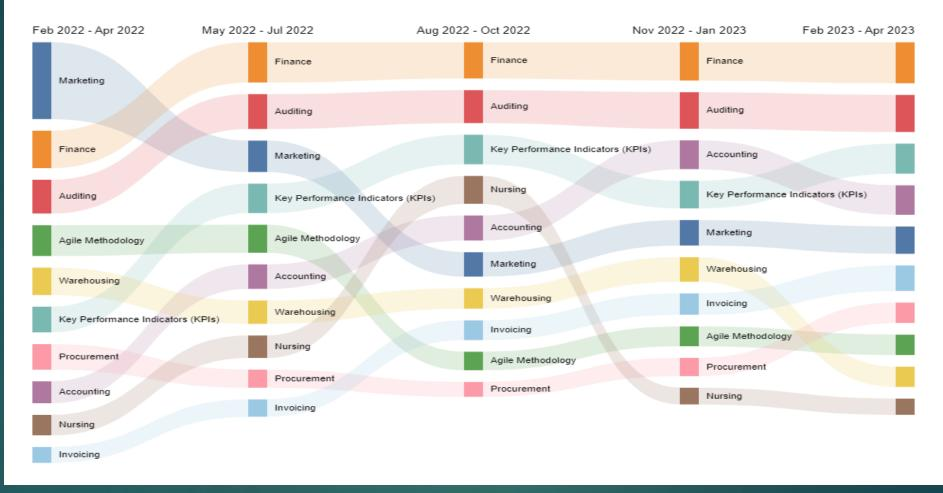
Тор	Companies	Posting

Company	Total/Unique (Apr 2022 - Apr 2023)	Posting Intensity	Median Postin Duratio
NHS	30,927 / 4,503	7:1	35 day
Hays	4,473 / 1,978	2:1	33 day
Omega Resource Group	3,123 / 1,743	2:1	39 day
Rise Technical Recruitment Ltd	2,750 / 892	3:1	37 day
Newcross Healthcare Solutions	1,959 / 889	2:1	34 day
Gloucestershire County Council	1,925 / 785	2:1	32 day
Reed	1,465 / 743	2:1	36 day
Adecco	1,644 / 721	2:1	34 day
ManpowerGroup	1,901 / 558	3:1	33 day
Ultra Group Company Limited	1,774 / 553	3:1	60 day



Top 10 Skills in Swindon by Quarter

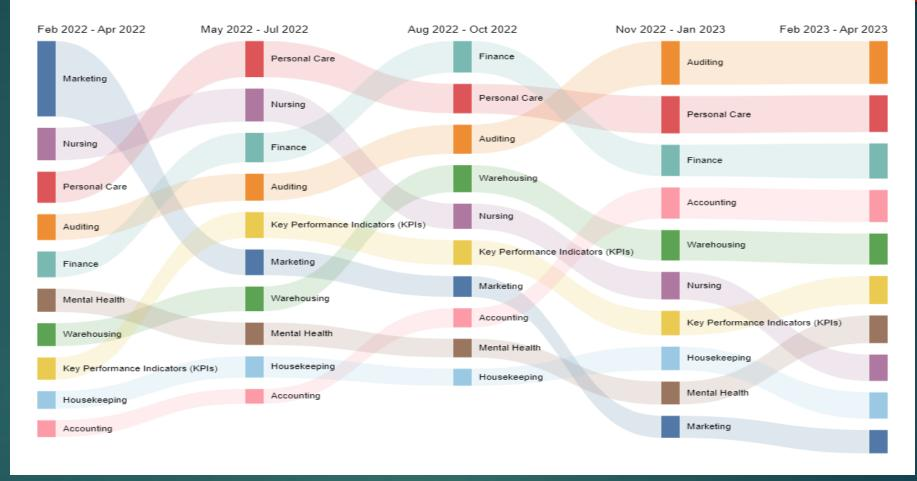
Skills help us understand not only what an area excels in, but how it is growing.





Top 10 Skills in Wiltshire by Quarter

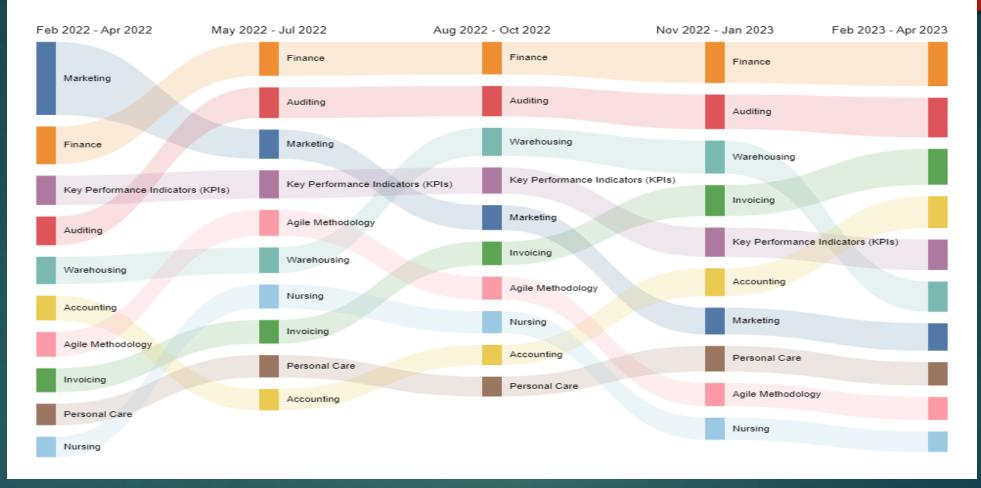
Skills help us understand not only what an area excels in, but how it is growing.





Top 10 Skills in Gloucestershire by Quarter

Skills help us understand not only what an area excels in, but how it is growing.







Paddy Bradley

paddy.bradley@swlep.co.uk

